Body Basics: Growing Up

A Lesson Plan from Rights, Respect, Responsibility: A K-12 Curriculum Fostering respect and responsibility through age-appropriate sexuality education.

TARGET GRADE: Grade 4

TIME: 40 Minutes

MATERIALS NEEDED:

Re-titled newsprint sheets as described Changes of Puberty sheets printed two changes for each pair

Student Worksheet: Female Reproductive System PPT Sexual and Reproductive Anatomy Answer Key: Body Part Definitions Masking tape Extra pencils in case students do not have their own

ADVANCE PREPARATION FOR LESSON:

three sheets of newsprint paper. On the top of the first write,

blank sheet over each to hide what is written there.

Have approximately 30 one-inch pieces of masking tape pretorn and partially stuck to the board or a desk at the front of the

ong dotted lines to form strips.

LEARNING OBJECTIVES:

By the end of this lesson, students will be able to:

- 1. Describe at least three changes that take place during puberty. [Knowledge]
- 2. Differentiate between what could be considered physical, and what are social and emotional changes of puberty. [Knowledge, Skill]
- 3. Correctly name at least two parts of two reproductive systems. [Knowledge]

PROCEDURE:

STEP 1:

Tell the class that you are going to be talking about puberty something everyone goes through starting at around your age and over their teen years. It has to do with all the ways our bodies change to prepare us for becoming adults. This includes how we change emotionally and socially as well as physically. Puber

Making Sense of Puberty A Lesson Plan from Rights, Respect, Responsibility: A K

Making Sense of Puberty

A Lesson Plan from Rights, Respect, Responsibility: A K-12 Curriculum

can start anywhere between the ages of 9 and 14 our bodies start releasing special hormones from the pituitary gland. Hormones are the natural chemicals in our bodies that are responsible for different functions

Go to slide 3 and point out that one change they may have noticed already is that their clothes from last year might not fit as well now this year, as they have continued to grow taller and have their bodies change in other ways.

(2 minutes)

STEP 5:

Go to slide 4, and distribute the **Male Reproductive System Student Worksheet** and ask students to take out something to write with.

Note to the Teacher:

in this lesson for consistency and ease of understanding at the elementary level. However, it is important to point out that body parts are not necessarily gendered. This lesson uses

not match their gender.

Ask students, 3'RHV DQ\RQH NQRZ ZK\ WKLV V\VWHP WiveLV FDOOHG WK V\VWH Pallow a few students to respond and explain that this system includes the orthe



Making Sense of Puberty
A Lesson Plan from Rights, Respect,
Responsibility: A K-12 Curriculum

Testicles are two little round



Making Sense of Puberty

A Lesson Plan from Rights, Respect, Responsibility: A K-12 Curriculum

STEP 7:

chance to quickly review what we just learned. The next few slides will

the correct word is. Advance through Slides 9 through 15 and pause at each one to let students put a star (*) next to which body part they think it describes on their notes sheet. Review each answer with students. Note that not each body part is included in this activity; feel free to add

(5 minutes)

STEP 8:

Pass out and explain their homework, telling students that it is due the next class.

(2 minutes)

RECOMMENDED ASSESSMENT OF LEARNING OBJECTIVES AT CONCLUSION OF LESSON:

Steps one and two are designed to achieve the first two learning objectives, while steps four through seven are designed to achieve learning objs, while 80(11)(1)1777(e)-11(1)28(8rW2c7)11(d3496.4



Get <u>ص</u>

50 breasts

Grow hair under around genitals arms, on legs,

May texture

I O **D** つの r m o n e s

S 00 P **つ** ntane **0**万S S S S

Menstruation

reams

Cracks

Growth C

Sweat O S 300 Starts

TISE OF May want to 3 O O

being with friends S Interested

interested in others as Start to become more than

friends/finding partners

U P P ろ の O SPO 70 S S P S つの

X Stress iety

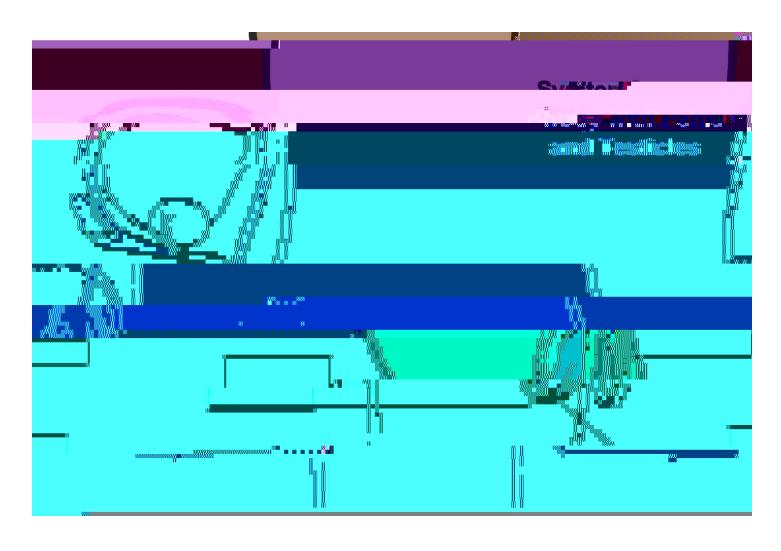
ntense feelings

Might have hard time making up your mind/feel unsure a lot

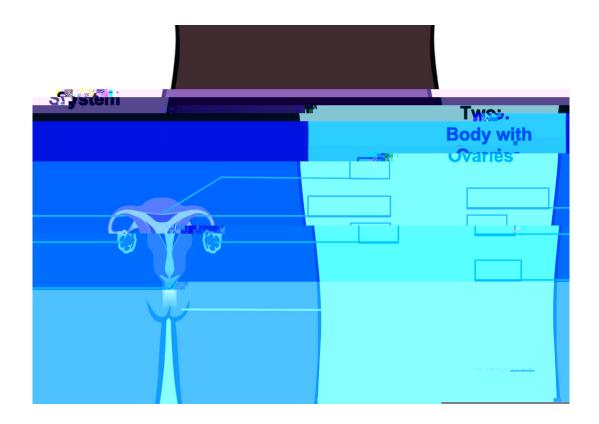
everyone could be talking about you. looking at you or Might feel that

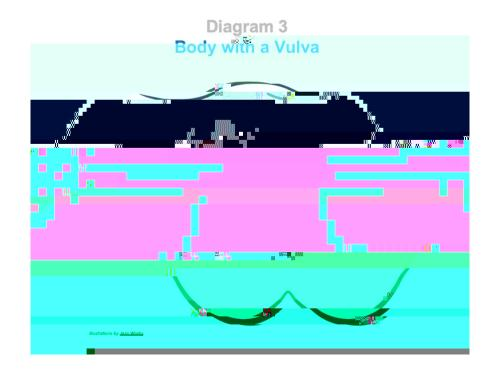
to define yourself as Might start thinking Who Am I? and try a person

Male Reproductive System: Student Worksheet



Female Reproductive System: Student Worksheet





Changes of Puberty

Answer Key

PHYSICAL CHANGES OF PUBERTY

Get taller

Grow breasts

Weight gain

Grow hair under arms, on legs, around genitals

Get acne

Active hormones

Voice deepens

Spontaneous erections

Menstruation

Wet dreams

Hips widen

Voice cracks

Muscle growth

Sweat starts to smell

SOCIAL CHANGES OF PUBERTY

May want to try more and riskier things

More interested in being with friends

May want to spend less time with family members

Start to become interested in others as more than friends/finding a partner

Peer pressure may increase

EMOTIONAL CHANGES OF PUBERTY

Mood swings

Anxiety and stress

Intense feelings

Might have hard time making up your mind/feel unsure a lot

Might feel that everyone could be looking at you or talking about you.

to define yourself as a person



Voice deepens



Muscle growth



Emotional Changes

Anxiety and stress



Body Part Definitions *Answer Key*

Two round organs that make sperm: Testicles

The place where a fetus grows: **Uterus**

The part of the body in which urine, or pee, comes out: Urethra

Two small organs that store egg cells: **Ovaries**

The passageway that leads from the uterus to outside the body: Vagina

A body part that extends from the body where urine (pee), or sperm comes out: Penis

A word to describe all of the body parts on the outside of the body on females: Vulva

